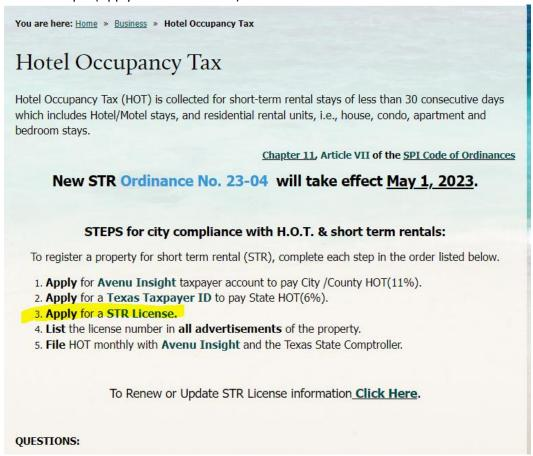
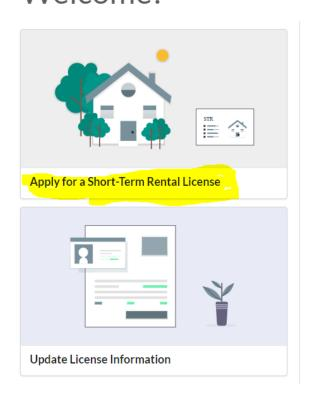
## Step by Step to register for your new STR License.

- 1. Go to www.myspi.org/hottax
- 2. Click on Step 3 (Apply for a STR License)

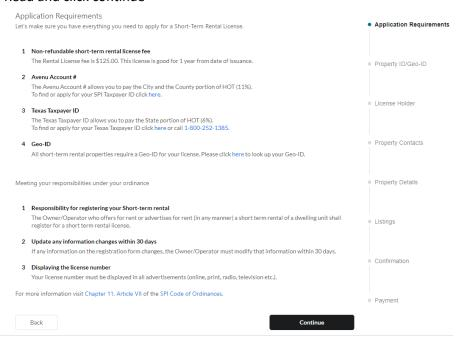


3. You will be directed to the STR License Portal. Click on Apply for a Short Term Rental License button.

## Welcome!



4. Read and click continue

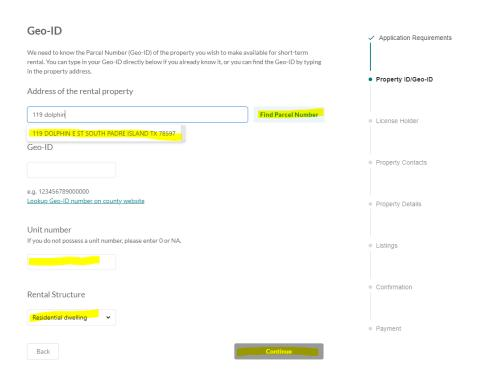


5. Search for the Geo-ID. Write down your address under Address of the rental property and it should auto populate it for you. Click on the address that appears and then click on the Find Parcel Number button. If you can't find address click on the look up Geo ID link in blue. This will take you to the CCAD website where you can copy the Geographical ID and paste it back into the registration page.

\*Unit Number if you don't have one please enter a 0 or NA

\*Rental Structure- Click on what type of residence it is.

\*Finally click on Continue.



6. The rest will be Owner's and Emergency contact information with property details that you will need to fill out. Towards the end you will be asked for payment and given your License # with your receipt. Please post that License # with all of your listings and advertisements.