NOTICE OF ECONOMIC DEVELOPMENT CORPORATION REGULAR MEETING CITY OF SOUTH PADRE ISLAND

TUESDAY, MAY 17, 2022

9:00 AM AT THE MUNICIPAL BUILDING, CITY COUNCIL CHAMBERS, 2ND FLOOR 4601 PADRE BOULEVARD, SOUTH PADRE ISLAND, TEXAS

- 1.Call to order
- 2.Pledge of Allegiance and Pledge to the Texas flag

3. Public Comments and Announcements

This is an opportunity for citizens to speak to Council relating to agenda or non-agenda items. Speakers are required to address Council at the podium and give their name before addressing their concerns. [Note: State law will not permit the City Council to discuss, debate or consider items that are not on the agenda. Citizen comments may be referred to City Staff or may be placed on the agenda of a future City Council meeting]

4. Approve Consent Agenda

- 4.1. Approval of the minutes from the April 11, 2022 workshop
- 4.2. Approval of the minutes from the April 19, 2022 regular meeting
- 4.3. Approval for an excused absence for Joni Montover from the May 19, 2022 regular meeting
- 4.4. Approval of the EDC financial reports for April 2022

5.Regular Agenda

- 5.1. Discussion and possible action to approve the April 2022 financial reports for the South Padre Island Birding and Nature Center
- 5.2. South Padre Island Birding and Nature Center's Manager report including admissions, operations, marketing, and events for the month of April 2022
- 5.3. Update on the Deep Water Marina Project (Gayle Hood)
- 5.4. Discussion regarding the timeline and process for the 2022-23 annual budget

Agenda: MAY 17, 2022

upcoming events
6.Adjourn
NOTE: One or more members of the City of South Padre Island City Council may attend this meeting; if so, this statement satisfies the requirements of the OPEN MEETINGS ACT.
DATED <u>MAY 13, 2022</u>
Darla Lapeyre, Executive Director
I, THE UNDERSIGNED AUTHORITY, DO HEREBY CERTIFY THAT THE ABOVE NOTICE OF MEETING OF THE ECONOMIC DEVELOPMENT CORPORATION OF THE CITY OF SOUTH PADRE ISLAND, TEXAS IS A TRUE AND CORRECT COPY OF SAID NOTICE AND THAT I POSTED A TRUE AND CORRECT COPY OF SAID NOTICE ON THE BULLETIN BOARD AT CITY HALL/MUNICIPAL BUILDING ON MAY 13, 2022, AT/OR BEFORE 9:00 AM AND REMAINED SO POSTED CONTINUOUSLY FOR AT LEAST 72 HOURS PRECEDING THE SCHEDULED TIME OF SAID MEETING.
Darla Lapeyre, Executive Director
THIS FACILITY IS WHEELCHAIR ACCESSIBLE, AND ACCESSIBLE PARKING SPACES ARE AVAILABLE. REQUESTS FOR ACCOMMODATIONS OR INTERPRETIVE SERVICES MUST BE MADE 48 HOURS PRIOR TO THIS MEETING. PLEASE CONTACT BUILDING OFFICIAL, GEORGE MARTINEZ AT (956)761-8103.

Executive Director's Activity report including economic indicators, status of projects, and

5.5.

Agenda: MAY 17, 2022 - ECONOMIC DEVELOPMENT CORPORATION REGULAR MEETING Economic Development Corporation

CITY OF SOUTH PADRE ISLAND ECONOMIC DEVELOPMENT CORPORATION AGENDA REQUEST FORM

MEETING DATE: May 17, 2022

NAME & TITLE: Darla Lapeyre, EDC Director

DEPARTMENT: Economic Development Council

ITEM

Approval of the minutes from the April 11, 2022 workshop

ITEM BACKGROUND

Minutes are attached for Board approval

BUDGET/FINANCIAL SUMMARY

n/a

COMPREHENSIVE PLAN GOAL

n/a

LEGAL REVIEW

Sent to Legal:

Approved by Legal:

RECOMMENDATIONS/COMMENTS:

CITY OF SOUTH PADRE ISLAND ECONOMIC DEVELOPMENT CORPORATION BOARD OF DIRECTORS

MINUTES

Workshop April 11, 2022

1. CALL TO ORDER

A workshop of the Board of Directors of the City of South Padre Island Economic Development Corporation was held on Monday, April 11, 2022 at the Paul Y. Cunningham Jr City Hall 2nd floor meeting room at 4601 Padre Blvd., South Padre Island, Texas. President Tom Bainter called the workshop to order at 10:00 a.m. Other Board members present were Vice-President Tamera McLaughlin, Secretary /Treasurer Joni Montover, and Directors Ken Medders, Jr., Glenda George, Gayle Hood, and Lynne Tate. Also present was EDC Executive Director Darla Lapeyre, Birding and Nature Center President Marv Esterly and Board members Richard Franke, Sr., Gary Tate, and Jimmy Lawson, and Birding and Nature Center Manager Cristin Enholm.

2. PLEDGE OF ALLEGIANCE AND TEXAS PLEDGE

3. PUBLIC COMMENTS

There were no public comments.

4. REGULAR AGENDA

4.1 DISCUSSION REGARDING THE SIX MONTH REVIEW OF THE LEASE AND OPERATING AGREEMENT WITH THE SOUTH PADRE ISLAND BIRDING AND NATURE CENTER

The Board's discussed some possible revisions to the agreement. The discussion will continue at the next board meetings. No action was taken

5. ADJOURNMENT

There being no further business, the meeting was adjourned at 11:02 a.m.

SEAL

	Darla Lapeyre Executive Director	
APPROVED:		
Thomas Bainter President		

CITY OF SOUTH PADRE ISLAND ECONOMIC DEVELOPMENT CORPORATION AGENDA REQUEST FORM

MEETING DATE: May 17, 2022

NAME & TITLE: Darla Lapeyre, EDC Director

DEPARTMENT: Economic Development Council

ITEM

Approval of the minutes from the April 19, 2022 regular meeting

ITEM BACKGROUND

Minutes are attached for the Board to review

BUDGET/FINANCIAL SUMMARY

n/a

COMPREHENSIVE PLAN GOAL

n/a

LEGAL REVIEW

Sent to Legal:

Approved by Legal:

RECOMMENDATIONS/COMMENTS:

CITY OF SOUTH PADRE ISLAND ECONOMIC DEVELOPMENT CORPORATION BOARD OF DIRECTORS

MINUTES

Regular Meeting April 19, 2022

1. CALL TO ORDER

A regular meeting of the Board of Directors of the City of South Padre Island Economic Development Corporation was held on Tuesday, April 19, 2022 at the South Padre Island Paul Y. Cunningham, Jr. Municipal Building, 2nd floor, 4601 Padre Blvd., South Padre Island, Texas 78597. President Thomas Bainter called the meeting to order at 9:00 a.m. Other Board members present were Vice-President Tamera McLaughlin, Secretary/Treasurer Joni Montover, and Directors Ken Medders, Jr., Glenda George, Gayle Hood, and Lynne Tate. Also present were Executive Director Darla Lapeyre, and South Padre Island Birding and Nature Center Manager Cristin Enholm and President Marv Esterly.

2. PLEDGE OF ALLEGIANCE AND PLEDGE TO THE TEXAS FLAG

3. PUBLIC COMMENTS AND ANNOUNCEMENTS

There were no public comments or announcements.

4. APPROVE CONSENT AGENDA:

4.1 Approve the minutes from the March 8th, 2022 meeting

4.2 Approve the EDC financial report for March 2022

Upon a motion from Gayle Hood and a second by Tamera McLaughlin the consent agenda was approved unanimously.

5. REGULAR AGENDA

5.1 Update on the Fishing's Future donation for a special needs boat

Ken Medders, Jr. gave the Board an update on the special needs boat being created by Fishing's Future. Joni Montover requested an application form be created for future special contribution requests. Ms. Lapeyre and Joni will work on

developing the application form.

5.2 Discussion and possible action to approve the January 2022 and February 2022 financial reports for the South Padre Island Birding and Nature Center

Upon a motion from Joni Montover and a second by Gayle Hood the Board unanimously approved the January and February 2022 financial reports.

5.3 Birding and Nature Center Manager's report including operations, events, marketing and programs

Cristin Enholm gave her report to the Board.

5.4 Discussion and possible action regarding the Lease and Operating Agreement with the South Padre Island Birding and Nature Center

Marv Esterly recommended a committee be formed with three members from each Board and meet to discuss the revisions to the lease and operating agreement. The Board agreed and Ms. Lapeyre will coordinate a workshop with the six committee members.

5.5 Discussion and possible action to approve an interlocal agreement with Cameron County to split the \$25,000 expense for grant writing services for the Deep Water Marina project

Upon a motion from Tamera McLaughlin and a second by Lynne Tate, the Board unanimously approved the interlocal agreement with Cameron County.

5.6 Executive Director's Activity Report including economic indicators, projects and events

Ms. Lapeyre gave her report including record sales tax revenue for the month of February as well as record Occupancy Tax revenue for the month of February. Other indicators were presented including building permits and property tax. Other topics covered included Sand Dollars for Success and the Art Business Incubator.

6. ADJOURNMENT

-	here	being no	further	business,	the mee	ting was	adjourne	d at	10:22 a.m.

SEAL

Darla Lapeyre Executive Director

APPROVED:	
Thomas Bainter President	

CITY OF SOUTH PADRE ISLAND ECONOMIC DEVELOPMENT CORPORATION AGENDA REQUEST FORM

MEETING DATE: May 17, 2022

NAME & TITLE: Darla Lapeyre, EDC Director

DEPARTMENT: Economic Development Council

ITEM

Approval for an excused absence for Joni Montover from the May 19, 2022 regular meeting

ITEM BACKGROUND

Joni is out of town and has requested an excused absence

BUDGET/FINANCIAL SUMMARY

n/a

COMPREHENSIVE PLAN GOAL

n/a

LEGAL REVIEW

Sent to Legal:

Approved by Legal:

RECOMMENDATIONS/COMMENTS:

CITY OF SOUTH PADRE ISLAND ECONOMIC DEVELOPMENT CORPORATION AGENDA REQUEST FORM

MEETING DATE: May 17, 2022

NAME & TITLE: Darla Lapeyre, EDC Director

DEPARTMENT: Economic Development Council

ITEM

Approval of the EDC financial reports for April 2022

ITEM BACKGROUND

The city Finance Department has prepared the attached for your approval

BUDGET/FINANCIAL SUMMARY

n/a

COMPREHENSIVE PLAN GOAL

n/a

LEGAL REVIEW

Sent to Legal:

Approved by Legal:

RECOMMENDATIONS/COMMENTS:



Memo

To: South Padre Island Economic Development Corporation Board of

Directors

From: Rodrigo Gimenez, Chief Financial Officer

City of South Padre Island

CC: Darla Lapeyre, Executive Director of the EDC

Date: May 11, 2022

Re: April 30, 2022 Operating Statement

The April 30, 2022 Operating Statement for the South Padre Island Economic Development Corporation as well as the Balance Sheet as of April 30, 2022 are attached for your review.

Sales Tax amounts include the March tax collections sent to the State of Texas in April and distributed to local governments in May. This May allocation payment is accrued for financial statement presentation purposes in the April Operating Statement.

Please contact me at rgimenez@MYSPI.org at your earliest convenience should you have any questions.

City of South Padre Island Economic Development Corporation Balance Sheets April 30, 2022/2021

	EDC FUND		
Assets		2022	2021
Cash and Cash Equivalents	\$	1,076,338	\$ 585,818
Investments		399,631	393,836
Receivables - Sales Tax		120,661	123,657
Revolving Loan Receivable		-	4,224
Total Assets	\$	1,596,630	\$ 1,107,535
Liabilities and Fund Balance			
Deferred Revenue	\$	-	\$ 4,223
TMRS		424	394
Guardian		17	-
Total Liabilities		441	4,617
Fund Balance	\$	1,596,189	\$ 1,102,918
Total Liabilities and Fund Balance	\$	1,596,630	\$ 1,107,535

BNC FACILITY RESERVE									
Assets		2022		2021					
Cash and Cash Equivalents	\$	210,362	\$	158,788					
Total Assets	\$	210,362	\$	158,788					
			•						
Liabilities and Fund Balance									
Total Liabilities	\$	-	\$	-					
Fund Balance		210,362		158,788					
Total Liabilities and Fund Balance	\$	210,362	\$	158,788					

City of South Padre Island Economic Development Corporation Statements of Revenues, Expenditures and Changes in Fund Balance April 30, 2022/2021

E	DC FL	JND		
		20	2021	
		Budget	Actual	Actual
Revenues				
Sales Tax	\$	910,000	\$ 607,270	\$ 528,176
Interest Revenue		500	701	2,176
Revolving Loan Revenue		-	-	7,257
Miscellaneous Revenue		-	-	2,067
Lease Proceeds -BNC Rent		12,000	6,000	7,000
Total Revenue		922,500	613,971	546,676
Expenditures				
General Administrative Expenses		861,752	248,337	190,181
Debt Service Transfer		396,650	231,378	226,363
BNC Maintenance Expenses		70,000	45,916	53,861
BNC Facility Transfers		34,098	19,890	44,357
Total Expenditures		1,362,500	545,521	514,762
Excess (Deficiency) of Revenues Over				
(Under) Expenditures		(440,000)	68,450	31,914
Fund Balance - Beginning		1,527,739	1,527,739	1,071,004
Fund Balance - Ending	\$	1,087,739	\$ 1,596,189	\$ 1,102,918

BNC FAC	BNC FACILITY RESERVE											
		20		2021								
		Budget		Actual		Actual						
Revenues												
Transfers From EDC	\$	34,098	\$	19,890	\$	44,357						
Total Revenue		34,098		19,890		44,357						
Expenditures												
Building & Structure Per Facility Reserve												
Study		34,098		-		5,284						
Total Expenditures		34,098		-		5,284						
Excess (Deficiency) of Revenues Over												
(Under) Expenditures		-		19,890		39,073						
Fund Balance - Beginning		190,472		190,472		119,715						
Fund Balance - Ending	\$	190,472	\$	210,362	\$	158,788						

FUND :80 -ECONOMIC DEVELOPMENT CORP

SCHEDULE OF BUDGETED, ACTUAL AND ENCUMBERED EXPENDITURES

DEPARTMENT : DEPT 580 - EDC

NOTATION :

ACCOUNT NUMBERS	ACCOUNT DESCRIPTION	MONTH EXPENDITURES	ENCUMBRANCES	YEAR TO DATE	TOTALS	CURRENT MODIFIED BUDGET	UNENCUMBERED BALANCE	BUDGET PERCENT REMAINING
=======================================		=======	========	========	=======	=======	=======================================	=======
PERSONNEL SER	VICES							
580-0010	SUPERVISION	6,000.00	0.00	44,788.80	44,788.80	78,509.00	33,720.20	42.95
580-0020	CLERICAL	0.00	0.00	0.00	0.00	0.00	0.00	0.00
580-0040	TEMPORARY EMPLOYEES	0.00	0.00	0.00	0.00	0.00	0.00	0.00
580-0060	OVERTIME	0.00	0.00	0.00	0.00	0.00	0.00	0.00
580-0070	FICA	87.48	0.00	669.40	669.40	1,363.00	693.60	50.89
580-0080	TMRS	1,126.73	0.00	5,062.57	5,062.57	9,651.00	4,588.43	47.54
580-0081	GROUP INSURANCE	551.55	0.00	4,400.06	4,400.06	8,056.00	3,655.94	45.38
580-0083	WORKERS COMPENSATION	0.00	0.00	112.37	112.37	160.00	47.63	29.77
580-0084	UNEMPLOYMENT TAX	27.90	0.00	27.90	27.90	162.00	134.10	82.78
580-0085	LONGEVITY	0.00	0.00	1,145.00	1,145.00	1,500.00	355.00	23.67
		7,793.66	0.00	56,206.10	56,206.10	99,401.00	43,194.90	43.46
GOODS AND SUP	PLIES							
<u> </u>								
580-0101	OFFICE SUPPLIES	0.00	0.00	248.94	248.94	600.00	351.06	58.51
580-0102	LOCAL MEETINGS	0.00	0.00	36.97	36.97	500.00	463.03	92.61
580-0107	BOOKS & PUBLICATIONS	0.00	0.00	0.00	0.00	200.00	200.00	100.00
580-0108	POSTAGE	0.00	0.00	0.00	0.00	100.00	100.00	100.00
580-0150	MINOR TOOLS & EQUIPM	0.00	0.00	0.00	0.00	0.00	0.00	0.00
580-0180	INFORMATION TECHNOLO	0.00	0.00	0.00	0.00	800.00	800.00	100.00
		0.00	0.00	285.91	285.91	2,200.00	1,914.09	87.00
MISCELLANEOUS	SERVICES	========	========	========	========	========	=======================================	========
580-0501	COMMUNICATIONS	50.00	0.00	350.00	350.00	600.00	250.00	41.67
580-0502	LOAN REV EXPENSE	0.00	0.00	0.00	0.00	0.00	0.00	0.00
580-0513	TRAINING EXPENSE	0.00	0.00	635.00	635.00	1,800.00	1,165.00	64.72
580-0520	INSURANCE	0.00	0.00	0.00	0.00	2,000.00	2,000.00	100.00
580-0530	PROFESSIONAL SERVICE		0.00	679.78	679.78	15,800.00		95.70
580-0534-001	BIRDING MASTER PLAN		0.00	0.00	0.00	0.00	0.00	0.00
580-0534-002	LOBBYIST	0.00	0.00	0.00	0.00	0.00	0.00	0.00
580-0534-003	COMPREHENSIVE PLAN	0.00	0.00	0.00	0.00	0.00	0.00	0.00
580-0534-004	BEACH MASTER PLAN	0.00	0.00	0.00	0.00	0.00	0.00	0.00
580-0534-005	REGIONAL MOBILITY AU		0.00	0.00	0.00	0.00	0.00	0.00
580-0534-006	ECONOMIC ACTIVITY IN		0.00	0.00	0.00	0.00	0.00	0.00
580-0534-000	BAY CLEANUP	0.00	0.00	0.00	0.00	0.00	0.00	0.00
580-0534-012	AREA MARKETING STUDY		0.00	0.00	0.00	0.00	0.00	0.00
580-0534-012	USDA RBEG	0.00	0.00	0.00	0.00	0.00	0.00	0.00
580-0534-014	I-69 ALLIANCE	0.00	0.00	0.00	0.00	0.00	0.00	0.00
580-0534-014	BROWN PROPERTY INTER		0.00	0.00	0.00	0.00	0.00	0.00
580-0534-016	BIRDING MASTER NON-C		0.00	0.00	0.00	0.00	0.00	0.00
	DILLOTTO THE THE TOTAL OF THE TANKS IN THE CONTRACT OF THE CON	0.00	0.00	0.00	0.00	0.00	0.00	0.00

FUND :80 -ECONOMIC DEVELOPMENT CORP

SCHEDULE OF BUDGETED, ACTUAL AND ENCUMBERED EXPENDITURES

DEPARTMENT : DEPT 580 - EDC

NOTATION :

GULF OF MEXICO NATUR BUSINESS RECRUITMENT BNC LANDSCAPING PROJ ADVERTISING TRAVEL DUES & MEMBERSHIPS		========		TOTALS	MODIFIED BUDGET	UNENCUMBERED BALANCE	PERCENT REMAINING
BUSINESS RECRUITMENT BNC LANDSCAPING PROJ ADVERTISING TRAVEL DUES & MEMBERSHIPS							
BNC LANDSCAPING PROJ ADVERTISING TRAVEL DUES & MEMBERSHIPS	0.00	0.00	0.00	0.00	0.00	0.00	0.00
ADVERTISING TRAVEL DUES & MEMBERSHIPS		0.00	0.00	0.00	0.00	0.00	0.00
TRAVEL DUES & MEMBERSHIPS		0.00	0.00	0.00	0.00	0.00	0.00
DUES & MEMBERSHIPS	0.00	0.00	1,948.00	1,948.00	4,500.00	2,552.00	56.71
	0.00	0.00	725.67	725.67	5,000.00	4,274.33	85.49
	625.00	0.00	1,625.00	1,625.00	3,500.00	1,875.00	53.57
PROMOTIONS	0.00	0.00	22,500.00	22,500.00	23,000.00	500.00	2.17
RENTAL	0.00	0.00	0.00	0.00	0.00	0.00	0.00
BEACH RENOURISHMENT	0.00	0.00	0.00	0.00	0.00	0.00	0.00
PROMOTIONS	0.00	0.00	0.00	0.00	0.00	0.00	0.00
	675.00	0.00	28,463.45	28,463.45	56,200.00	27,736.55	49.35
000 OUTLAY							
BUILDINGS & STRUCTUR	0.00	0.00	0.00	0.00	0.00	0.00	0.00
FURNITURE & FIXTURES	0.00	0.00	0.00	0.00	0.00	0.00	0.00
MACHINERY & EQUIPMEN	0.00	0.00	0.00	0.00	0.00	0.00	0.00
		0.00	0.00	0.00	0.00	0.00	0.00
	0.00	0.00	0.00	0.00	0.00	0.00	0.00
	=======	=======	=======	=======	=======	=======================================	
TSF TO EDC DEBT SERV	33,054.50	0.00	231,377.50	231,377.50	396,650.00	165,272.50	41.67
TSF TO GENERAL FUND	0.00	0.00	0.00	0.00	0.00	0.00	0.00
TSF TO BEACH NOURISH	0.00	0.00	0.00	0.00	0.00	0.00	0.00
TSF TO BNC FACILITY	2,841.50	0.00	19,890.50	19,890.50	34,098.00	14,207.50	41.67
					420.740.00		
	35,896.00	0.00	251,268.00	251,268.00	430,748.00	179,480.00	41.67
7 <u>8</u>	35,896.00	0.00	•	•	430,748.00	179,480.00	41.67
	35,896.00		•			0.00	41.67
<u>rs</u>		0.00	, ========	0.00		0.00	
<u>es</u> Election expense	0.00	0.00	0.00	0.00	0.00	0.00	0.00
ELECTION EXPENSE DESIGNATED PROJECTS TOMPKINS CHANNEL BNC CASH ADVANCE	0.00	0.00 0.00 0.00 0.00	0.00 163,382.00 0.00 0.00	0.00 163,382.00 0.00 0.00	0.00 703,951.00 0.00	0.00	0.00 76.79 0.00 0.00
	BUILDINGS & STRUCTUR FURNITURE & FIXTURES MACHINERY & EQUIPMEN INFORMATION TECHNOLO SFERS TSF TO EDC DEBT SERV TSF TO GENERAL FUND TSF TO BEACH NOURISH	BUILDINGS & STRUCTUR 0.00 FURNITURE & FIXTURES 0.00 MACHINERY & EQUIPMEN 0.00 INFORMATION TECHNOLO 0.00	### 675.00	### Action Color C	### To EDC DEBT SERV 33,054.50 ### To BEACH NOURISH ### To BEACH NOURISH ### To EDC DEBT SERV 33,054.50 ### To EDC DEBT SERV 33,05	### BUILDINGS & STRUCTUR	### To EDC DEBT SERV 33,054.50 ### To EDC DEBT NOW To EDC DEBT SERV 30.00 ### To EDC DEBT NOW To EDC DEBT SERV 30.00 ### To EDC DEBT NOW TO EDC DEBT SERV 30.00 ### To EDC DEBT NOW TO EDC DEBT SERV 30.00 ### To EDC DEBT NOW TO EDC DEBT SERV 30.00 ### To EDC DEBT NOW TO EDC DEBT SERV 30.00 ### To EDC DEBT SERV 30.00 ### To EDC DEBT NOW TO EDC DEBT SERV 30.00 ### To EDC DEBT NOW TO EDC DEBT SERV 30.00 ### To EDC DEBT NOW TO EDC DEBT SERV 30.00 ### To EDC DEBT NOW TO EDC DEBT SERV 30.00 ### To EDC DEBT NOW TO EDC DEBT SERV 30.00 ### To EDC DEBT NOW TO EDC DEBT SERV 30.00 ### To EDC DEBT NOW TO EDC DEBT SERV 30.00 ### To EDC DEBT NOW TO EDC DEBT SERV 30.00 ### To EDC DEBT SERV 30.00

PERIOD ENDING: APRIL 30TH, 2022 THE CITY OF SOUTH PADRE ISLAND PAGE: 3

|-- MONTH --| |------ YEAR TO DATE -----| CURRENT

FUND :80 -ECONOMIC DEVELOPMENT CORP

SCHEDULE OF BUDGETED, ACTUAL AND ENCUMBERED EXPENDITURES

DEPARTMENT : BNC BUILDING FACILITY

NOTATION :

ACCOUNT NUMBERS	ACCOUNT DESCRIPTION	EXPENDITURES	ENCUMBRANCES	EXPENDITURES	TOTALS	MODIFIED BUDGET	UNENCUMBERED BALANCE	PERCENT REMAINING
REPAIR AND M	IAINTENANCE							
583-0411	BUILDINGS & STRUCTUR			2,786.96	2,786.96	15,000.00	12,213.04	81.42
		0.00	0.00		2,786.96	,	12,213.04	81.42
MISCELLANEOU	US SERVICES		========	=======			=======================================	=======
583-0520 583-0580	INSURANCE ELECTRICITY	0.00 (1,368.79		43,128.97 0.00	43,128.97	55,000.00	11,871.03	21.58
		(1,368.79)		43,128.97	43,128.97	55,000.00	11,871.03	21.58
			========	========			=======================================	=======
DEPARTME	NT TOTAL	(1,368.79)	0.00	45,915.93	45,915.93	70,000.00	24,084.07	34.41

BUDGET

PERIOD ENDING: APRIL 30TH, 2022 THE CITY OF SOUTH PADRE ISLAND PAGE: 1

|-- MONTH --| |------ YEAR TO DATE -----| CURRENT

FUND :82 -BNC FACILITY MAINTENANCE

SCHEDULE OF BUDGETED, ACTUAL AND ENCUMBERED EXPENDITURES

DEPARTMENT : BNC BUILDING FACILITY

NOTATION :

ACCOUNT NUMBERS	ACCOUNT DESCRIPTION	EXPENDITURES	ENCUMBRANCES	EXPENDITURES	TOTALS	MODIFIED BUDGET	UNENCUMBERED BALANCE	PERCENT REMAINING
REPAIR AND MA	AINTENANCE							
583-0411	BUILDINGS & STRUCTU	JR 0.00		0.00		0.00	0.00	0.00
		0.00	0.00	0.00	0.00	0.00	0.00	0.00
EOUIPMNT > \$5	0,000 OUTLAY							
583-1001	BUILDINGS & STRUCTU	JR 0.00					34,098.00	
		0.00	0.00	0.00			34,098.00	100.00
DEPARTMEN	T TOTAL	0.00	0.00	0.00	0.00	34,098.00	34,098.00	100.00

BUDGET

CITY OF SOUTH PADRE ISLAND ECONOMIC DEVELOPMENT CORPORATION AGENDA REQUEST FORM

MEETING DATE: May 17, 2022

NAME & TITLE: Darla Lapeyre, EDC Director

DEPARTMENT: Economic Development Council

ITEM

Discussion and possible action to approve the April 2022 financial reports for the South Padre Island Birding and Nature Center

ITEM BACKGROUND

Jonathan Hall from Carr, Riggs and Ingram will present the April 2022 financial reports from the BNC

BUDGET/FINANCIAL SUMMARY

n/a

COMPREHENSIVE PLAN GOAL


n/a

LEGAL REVIEW

Sent to Legal:

Approved by Legal:

RECOMMENDATIONS/COMMENTS:





FINANCIAL STATEMENTS

South Padre Island Birding Nature Center and Alligator Sanctuary Statement of Financial Position

March 31, 2022	
ASSETS	
Current assets	
BNC Grant 042080	\$ 12,548.03
BNC Operating 38458	247,076.34
SPI BNC MM 38415	289,457.62
Cash on Hand	2,024.00
Inventory	58,033.23
Total current assets	609,139.22
Fixed assets	
Alligator Fence	9,558.44
Boardwalk	40,750.00
Building improvement	24,447.00
Entrance Gate	37,159.50
Furniture and equipment	10,600.00
Landscape and grounds	9,000.00
Accumulated depreciation	(69,660.80)
Total fixed assets	61,854.14
Total assets	\$ 670,993.36
LIABILITIES	
Current liabilities	
Accounts payable	\$ 26,539.77
Accrued liabilities	7,020.76
Payroll liability	659.42
Sales tax payable	2,544.10
Current portion of LT debt	1,385.54
Total current liabilities	38,149.59
Long term liabilities	
SBA EDIL 7340737402	148,044.16
Total long term liabilities	148,044.16
Total liabilities	186,193.75
NET ASSETS	
Without donor restrictions	484,799.61
Total net assets	484,799.61
Total liabilities and net assets	\$ 670,993.36

South Padre Island Birding Nature Center and Alligator Sanctuary Statement of Activities

		Month Ended	Three Months Ended				
	Ma	arch 31, 2022	Ma	arch 31, 2022			
REVENUE, GAINS AND OTHER SUPPORT							
Admissions income	\$	80,040.51	\$	186,001.35			
Building rental income		-		400.00			
Contributions		2,265.19		15,281.69			
Gift shop income		31,269.36		72,086.84			
Sales tax discounts		-		9.73			
Interest income		24.58		71.36			
Total revenue, gains and other support		113,599.64		273,850.97			
EXPENSES							
Alligator sanctuary expense		20,454.74		40,399.19			
Cost of goods sold		12,801.00		30,654.95			
BNC animal exhibit expense		638.39		860.01			
Operating expenses		17,790.29		62,324.32			
Rent		1,000.00		3,000.00			
Salaries and taxes		28,035.61		89,041.93			
Service contracts		4,747.13		9,935.57			
Utilities		1,008.41		5,624.41			
Total expenses		86,475.57		241,840.38			
CHANGE IN NET ASSETS		27,124.07		32,010.59			
Net assets, beginning of year (period)		457,675.54		452,789.02			
Net assets, March 31, 2022	\$	484,799.61	\$	484,799.61			

South Padre Island Birding Nature Center and Alligator Sanctuary Statement of Cash Flow

	One Month ded March 31, 2022		Three Months ided March 31, 2022
OPERATING ACTIVITIES			
Change in net assets	\$ 27,124.07	\$	32,010.59
Adjustments to reconcile change in net assets	,	•	32,010.33
to net cash provided by (used in) operations:			
Inventory	(4,947.50)		(15,461.60)
Accounts payable	15,407.75		7,950.08
Accrued liabilities	(605.50)		(3,845.54)
Payroll liabilities	(2,186.54)		(6,311.55)
Sales tax payable	594.01		615.91
Prepaid expenses	1,000.00		-
Net cash provided by (used in) operating activities	36,386.29		14,957.89
FINANCING ACTIVITIES			
Payments on long term debt - SBA EDIL	(281.82)		(281.82)
Net cash used in financing activities	(281.82)		(281.82)
Net cash increase (decrease) for period	36,104.47		14,676.07
Cash at beginning of period	515,001.52		536,429.92
Cash at end of period	\$ 551,105.99	\$	551,105.99
Reconciliation of cash to cash on statement of financial position			
BNC Grant 042080		,	40 540 65
BNC Operating 38458		\$	12,548.03
SPI BNC MM 38415			247,076.34
Cash on hand			289,457.62 2,024.00
Total cash		\$	
		À	551,105.99



SUPPLEMENTARY INFORMATION

South Padre Island Birding Nature Center and Alligator Sanctuary Supplementary Information - Schedule of Budget to Actual

	 Months Ended arch 31, 2022	Ви	dgeted YTD	Inder) Over udget - YTD
REVENUE, GAINS AND OTHER SUPPORT				
Admissions income	\$ 186,001.35	\$	205,946.00	\$ (19,944.65)
Building rental income	400.00		125.00	275.00
Contributions	15,281.69		23,025.00	(7,743.31)
Gift shop income	72,086.84		76,000.00	(3,913.16)
Sales tax discounts	9.73		-	9.73
Interest income	71.36		-	71.36
Total revenue, gains and other support	273,850.97		305,096.00	(31,245.03)
				•
EXPENSES				
Alligator sanctuary expense	40,399.19		81,000.00	(40,600.81)
Cost of goods sold	30,654.95		38,000.00	(7,345.05)
BNC animal exhibit expense	860.01		1,875.00	(1,014.99)
Operating expenses	62,324.32		56,475.00	5,849.32
Rent	3,000.00		3,000.00	-
Salaries and taxes	89,041.93		91,441.98	(2,400.05)
Service contracts	9,935.57		8.837.50	1,098.07
Utilities	5,624.41		12,750.00	(7,125.59)
Total expenses	 241,840.38		293,379.48	(51,539.10)
CHANGE IN NET ASSETS	32,010.59	\$	11,716.52	\$ 20,294.07
Net assets, beginning of year (period)	452,789.02			
Net assets, March 31, 2022	\$ 484,799.61			

South Padre Island Birding Nature Center and Alligator Sanctuary Supplementary Information - Schedule of Total Budget to Actual

	Bu	dget January - Dec 2022	Mo	al YTD - Three onths Ended rch 31, 2022	Remaining Budge			
REVENUE, GAINS AND OTHER SUPPORT		7						
Admissions income	\$	823,784.00	\$	186,001.35	\$	637,782.65		
Building rental income		500.00		400.00		100.00		
Contributions		92,100.00		15,281.69		76,818.31		
Gift shop income		304,000.00		72,086.84		231,913.16		
Other income		-		9.73				
Interest income		-		71.36		-		
Total revenue, gains and other support		1,220,384.00		273,850.97		946,614.12		
EXPENSES Alligator sanctuary expense Cost of goods sold		324,000.00 152,000.00		40,399.19 30,654.95		283,600.81 121,345.05		
BNC animal exhibit expense		7,500.00		860.01		6,639.99		
Operating expenses		225,900.00		62,324.32		163,575.68		
Rent		12,000.00		3,000.00		9,000.00		
Salaries and taxes		365,767.91		89,041.93		276,725.98		
Service contracts		35,350.00		9,935.57		25,414.43		
Utilities		51,000.00		5,624.41		45,375.59		
Total expenses		1,173,517.91		241,840.38		931,677.53		
CHANGE IN NET ASSETS		46,866.09	\$	32,010.59	\$	14,936.59		
Net assets, beginning of year (period)				452,789.02				
Net assets, March 31, 2022			\$	484,799.61				



QUICKBOOKS EXHIBITS

SOUTH PADRE ISLAND BIRDING & NATURE CENTER

Balance Sheet As of March 31, 2022

05/07/22 Accrual Basis

3:34 PM

Mar 31, 22	12,548.03 247,076.34 289,457.62 400.00 300.00 524.00 200.00	2,024.00	57,257.77 80.40 740.38	-45.32 -45.32	609,139.22	-69,660.80 9,558.44 40,750.00 24,447.00 37,159.50 10,600.00	9,000.00	670,993.36
	Current Assets Current Assets Checking/Savings \$\$BNC Grant#042080 \$\$BNC Operating 38458 \$\$SPI BNC MMAcct 38415 Cash on Hand Cash Bag Giff Shop Cash Safe Clearing, In-transit Register Drawer Square Cash Box	Total Cash on Hand Total Checking/Savings	Other Current Assets Inventory Birds Nest Consignment Wine & Beer	I otal Inventory Inventory Asset Total Other Current Assets	Total Current Assets	Fixed Assets Accumulated Depreciation Alligator Fence Boardwalk Building Improvement Entrance Gate Furniture and Equipment	Landscape and Grounds Total Fixed Assets	TOTAL ASSETS

SOUTH PADRE ISLAND BIRDING & NATURE CENTER

Balance Sheet

2
2022
0
N
-
3
.,
드
ပ
ā
≥
4
0
As
⋖

Accrual Basis

3:34 PM 05/07/22

Mar 31, 22	26,539,77	26,539.77	7,020.76 1,385.54 778.50	778.50	-119.08	-119.08	2,544.10	11,609.82	38,149.59	148,044.16	148,044.16	186,193.75	452,789.02 32,010.59	484,799.61	670,993.36
	LIABILITIES & EQUITY Liabilities Current Liabilities Accounts Payable Accounts Payable	Total Accounts Payable	Other Current Liabilities Accrued Interest Current Portion of LT Debt INSURANCE HEALTH	Total INSURANCE	Payroll Liabilities Child Support	Total Payroll Liabilities	Sales Tax Payable	Total Other Current Liabilities	Total Current Liabilities	Long Term Liabilities SBA EDIL 7340737402	Total Long Term Liabilities	Total Liabilities	Equity Unrestricted Net Income	Total Equity	TOTAL LIABILITIES & EQUITY

-8-

SOUTH PADRE ISLAND BIRDING & NATURE CENTER Profit & Loss March 2022

05/07/22 Accrual Basis

Jan - Mar 22	13,901,42 1,662.18 20.00 6,343.00 159,698.87 2,167.28 2,208.60	186,001.35	459.75	250.00	250.00	250.00	200.00 78.00 299.44 424.03 991.69	1,773.45 9,503.60	11,277.05	811.73	14,791.69	490.00	15,281.69	9.73
Mar 22	8,550.00 1,227.25 20.00 745.00 68,213.00 336.00 949.26	80,040.51	0.00	0.00	0.00	0.00	0.00 51.00 249.44 198.03 32.35	0.00	905.61	164.01	1,775.19	490.00	2,265.19	0.00
	Ordinary Income/Expense Income ADMISSIONS INCOME ADVENTURE PASS ALLIGATOR FOOD/PHOTOS DISCOUNT ADMISSIONS EXTENDED PASS ADMISSIONS GENERAL ADMISSIONS GROUP ADMISSIONS GUIDED BIRD WALK	Total ADMISSIONS INCOME	BUILDING RENTAL INCOME CONTRIBUTIONS DONATIONS ANIMAL FEED/SUPPLIES ANIMAL MEMBERSHIP GIVING	SANDERLING	Total INDIVIDUAL	Total ANNUAL MEMBERSHIP GIVING	BENCHES EDUCATION GENERAL DONATIONS HABITAT SPECIAL EVENTS - DAILY DONATION	WOWE FIELD TRIPS WOWE - Other	Total W O W E	DONATIONS - Other	Total DONATIONS	EVENT PARKING	Total CONTRIBUTIONS	DISCOUNTS - SALES TAX

SOUTH PADRE ISLAND BIRDING & NATURE CENTER

Profit & Loss March 2022

05/07/22 Accrual Basis

THOOM GOUS FILE	Mar 22	Jan - Mar 22
GIFL SHOP INCOME CONSIGNMENT SALES	14.00	14.00
GIFT SHOP SALES WINE & BEER SALES	25,717.00 758 86	63,899.23
GIFT SHOP INCOME - Other	459.07	459.07
Total GIFT SHOP INCOME	26,948.93	65,905.77
Gift Shop Sales 40201 - Gift Shop Sales	4,320.43	6,181.07
Total Gift Shop Sales	4,320.43	6,181.07
Total Income	113,575.06	273,779.61
Cost of Goods Sold COST OF GOODS SOLD GIFT SHOP POS Inventory Adjustments GIFT SHOP - Other	0.00	0.00 29,572.28
Total GIFT SHOP	12,362.53	29,572.28
WINE & BEER COST OF GOODS SOLD - Other	223.32 215.15	729.13 353.54
Total COST OF GOODS SOLD	12,801.00	30,654.95
Total COGS	12,801.00	30,654.95
Gross Profit	100,774.06	243,124.66
Expense ALLIGATOR SANCTUARY EXP ALLIGATOR SANCTUARY GENERAL EXP GATOR QUARTLY REC TURTLE/ALLIGATOR FOOD	951.57 19,081.62 421.55	2,727.72 36,689.52 981.95
Total ALLIGATOR SANCTUARY EXP	20,454.74	40,399.19
BNC ANIMAL EXHIBIT EXPENSE ANIMAL EXHIBIT EXPENSE ANIMAL EXHIBIT SUPPLIES ANIMAL FOOD EXPENSE	83.00 140.48 414.91	83.00 205.41 571.60
Total BNC ANIMAL EXHIBIT EXPENSE	638.39	860.01
Cash Drawer Payouts	00.00	0.00

Page 3

SOUTH PADRE ISLAND BIRDING & NATURE CENTER Profit & Loss March 2022

05/07/22 Accrual Basis

Mar 22 Jan - Mar 22	0.00 4,002.00 12.95 38.85 638.07 880.61 20.00 20.00	571.02	23.73 90.74 0.00	0.00 10,936.39	O:00	1,000.00	919.60 1,379.40 2,853.00 2,853.00	3,772.60	2,870.00	ML SBA 359.18 1,075.08	359.18	61.46 520.98 30.91 30.91	92.37	953.07 2,146.89 62.96 157.98 580.35 1,232.89 2,002.04 2,002.04	RS 3,598.42	125.00	125.00
	OPERATIONS EXPENSES ADVERTISING & PROMOTION GUIDES & DIRECTORIES PRINT SOCIAL & INTERNET ADVERTISING & PROMOTION - Other	Total ADVERTISING & PROMOTION	CREDIT CARD & BANK FEES DUES & SUBSCRIPTIONS EDUCATION FUNDRAISING & EVENTS BENCH	WOWE	Total FUNDRAISING & EVENTS	GRANT WRITING INSURANCE	HEALTH WORKERS COMPENSATION	Total INSURANCE	LEGAL & PROFESSIONAL	60000 · Interest expense EDIL SBA	Total LOAN EXPENSE	LOCAL MEETINGS MEALS & SNACKS VOLUNTEER APPRECIATION	Total LOCAL MEETINGS	MAINTENANCE & REPAIRS BUILDING EQUIPMENT GROUNDS HABITAT	Total MAINTENANCE & REPAIRS	MILEAGE MILEAGE - EMPLOYEE	Total MILEAGE

SOUTH PADRE ISLAND BIRDING & NATURE CENTER Profit & Loss March 2022

05/07/22 Accrual Basis

3:35 PM

Jan - Mar 22	695.46 697.10 92.27 876.83 2,924.39	62,324.32	3,000.00	4,053.02 14,763.58	5,831.51 3 505 60	16,935.83	13,846.16 23.725.47	6,290.76	89,041.93	1,860.00	1,241.33 237.20	3,797.27 807.12	4,604.39	1,329.10 663.55	9,935.57	1,368.79	1,008.12 500.31	1,508.43
Mar 22	0.00 601.16 92.27 321.31 972.49	17,790.29	1,000.00	4,053.02 0.00	5,831.51 1 163 70	4,222.92	4,615.40 6.169.06	1,980.00	28,035.61	930.00	0.00	1,634.56 294.66	1,929.22	1,293.10 505.91	4,747.13	0.00	0.00	500.31
,	OFFICE & PRINTING PAYROLL SERVICE POSTAGE & FREIGHT SOFTWARE SUPPLIES	Total OPERATIONS EXPENSES	RENT SALARIES AND TAXES	ANIMAL KEEPERS CUSTOMER SERVICE REPS	GIFT SHOP/CASHIER	MAINTENANCE	MANAGER NATURALISTS	PAYROLL TAXES	Total SALARIES AND TAXES	SERVICE CONTRACTS AIR CONDITIONING	CLEANING SUPPLIES DRINKING WATER	INFORMATION TECHNOLOGY COMPUTER COPIER SERVER	Total INFORMATION TECHNOLOGY	PARKING EXPENSES & GATE SECURITY	Total SERVICE CONTRACTS	UTILITIES ELECTRICITY TEI EDHONE & INTEDNET	TELEPHONE & INTERNET TELEPHONE & INTERNET - Other	Total TELEPHONE & INTERNET

-11-

SOUTH PADRE ISLAND BIRDING & NATURE CENTER

Profit & Loss March 2022

05/07/22 Accrual Basis

	Mar 22	Jan - Mar 22
TRASH WATER / SEWER	0.00	116.92 2,630.27
Total UTILITIES	1,008.41	5,624.41
Total Expense	73,674.57	211,185.43
Net Ordinary Income	27,099.49	31,939.23
Other Income/Expense Other Income INTEREST INCOME	24.58	71.36
Total Other Income	24.58	71.36
Other Expense Balancing Adjustments	0.00	0.00
Total Other Expense	0.00	0.00
Net Other Income	24.58	71.36
Net Income	27,124.07	32,010.59

CITY OF SOUTH PADRE ISLAND ECONOMIC DEVELOPMENT CORPORATION AGENDA REQUEST FORM

MEETING DATE: May 17, 2022

NAME & TITLE: Darla Lapeyre, EDC Director

DEPARTMENT: Economic Development Council

ITEM

South Padre Island Birding and Nature Center's Manager report including admissions, operations, marketing, and events for the month of April 2022

ITEM BACKGROUND

Cristin Enholm will give her activity report for April 2022

BUDGET/FINANCIAL SUMMARY

n/a

COMPREHENSIVE PLAN GOAL

n/a

LEGAL REVIEW

Sent to Legal:

Approved by Legal:

RECOMMENDATIONS/COMMENTS:

Monthly Manager Report for SPI BNC APRIL 2022

Number of visitors to center: 7,493 Number of visitors in 2021: 9,219 GIFT SHOP SALES \$36,321.56

Advertising: Page sponsor on the sopadre.com web site. Migration posts on Face book and Instagram. Alligator Posts on Facebook and Instagram.

Parking:

Concert at Clayton's on Friday, April 8th \$ 745.00.

Conference Room Bookings: None

SPECIAL EVENTS:

Spring Migration Celebration April 23 & 24.
MAY 7th Free Admission Day/Celebration of 3 years becoming Alligator Sanctuary.

Met with Angie, event coordinator for the Muzican's Run in November- we will have a welcome event Friday; November 5th and I will be volunteering for actual event.

I drove the one of the Golf carts for the Migration Celebration Tour on Saturday, April 23. We had 12 guests come to the island just to come to the BNC and join the tour. Guests were from Wisconsin, New Mexico, Utah, Colorado, Indiana.

MAINTENACE:

*Close mid- morning on 4/27 due to Laguna Madre Water district shutting off water to fix a leak.

A/C outside unit was making loud noises- reported it to Darla.

Diego received 1 Alligator rescue at a RV park in Brownsville on 4/21.

This alligator was deemed a nuisance since it wasn't scared of people. The staff informed us that guests were feeding the alligator. The alligator was under 5ft and was relocated to the BNC where he will live until he reached 6ft and then be transported to Beaumont.

REPORT SUBMITTED BY CRISTIN ENHOLM




Naturalist Javier Gonzalez Monthly Report April-May 2022

Field Trips:

Field trips have returned and much of the month of May is booked with field trips happening almost daily. We charge \$7 per person (includes students, teachers, and chaperones) for a guided school field trip.

School Field Trips


4/21 Harlingen South HS – 41 visitors
4/27 IDEA College Prep Donna & Mission – 35 visitors
4/30 Valley View HS, Hidalgo – 39 visitors
5/5 Travis Elementary, Harlingen – 50 visitors
5/10 World Scholars Senior Class – 120 students





4/23 – 4/24 Spring Migration Celebration

We have been having Earth Day events for the last 5 years, but this year we transitioned our usual Earth Day event into our first weekend-long Spring Migration Celebration. Spring migration is one of our biggest yearly occurrences as birders from all over the country and the world flock to the TX coast to experience the spectacle of spring migration through our area. During our "Spring Migration Celebration" we offered guided boardwalk tours, golf cart birding tours of the island that visited the local hotspots and a couple of private native habitat yards that the owners were gracious enough to welcome us, birding presentations, kids birding tour, kids' habitat planting, and a native plant sale. We hope to continue this festival in the following years. Remy and I organized the tours and registration, advertisements, graphics, led the tours, organized the plant sale, and gathered volunteers. I was even featured on Channel 4 news advertising the event and talking about spring migration. This event generated ~\$1,000 from the tours and program admissions.



4/28 & 5/1 Great Texas Birding Classic

Every year we participate in the Great Texas Birding Classic hosted by Texas Parks and Wildlife. Like most years, we put together a birding team comprised of our usual volunteers. Thirteen volunteers birded from sunrise to about sunset from the back during our Big Sit! competition day on 4/28. The winds were in the birds favor the whole season and we only managed 89 species, which is a far cry from our usual Big Sit days where we tally more than 100 species. On May 1st I hosted and mentored a "Roughwings" kids team made up of Diego's kids and a colleague's two kids. We birded the whole morning around the north side of the island. I organize the dates, register the team, register volunteers, participate in, and upload our results to the TPWD database.



Spring Birding Tours:

We had birding tours scheduled almost daily from Tuesday-Sunday through the month of April. Registration continues to be done via our website and I advertise on social media, posters at the hotels, local hang outs, and The SPI Parade. I'm personally led Friday morning tours and a few Saturday tours. Tours will continue through May and the summer, but we likely will not be offering as many tours as bird diversity and guide availability diminish. Which is usually the case most summers.





Volunteer Coordinating Volunteers/Hours: 15 Active Volunteers

<u>Birding Guides:</u> (6) birding guides lead 6 two-hour long tours for a total of 12 volunteer hours a week.

12 volunteer hours a week from leading tours.

Greeters: (9) Greeter shifts x 4 volunteer hours = 36 volunteer hours a week.

<u>Habitat</u>: I have one volunteers helping with maintaining our gardens and grounds that comes twice a week about 3 hours each morning = 6hrs a week.

54 volunteer hours a week total

Upcoming:

The rest of the month of May is very busy with school field trips and by mid-month we plan to start advertising our Coastal Nature Camp sessions. We plan on hosting two sessions in June. Session 1: June 14th-17th Session 2: June 28th – July 1st

CITY OF SOUTH PADRE ISLAND ECONOMIC DEVELOPMENT CORPORATION AGENDA REQUEST FORM

MEETING DATE: May 17, 2022

NAME & TITLE: Darla Lapeyre, EDC Director

DEPARTMENT: Economic Development Council

ITEM

Update on the Deep Water Marina Project (Gayle Hood)

ITEM BACKGROUND

Gayle will update the Board on the latest regarding the marina project

BUDGET/FINANCIAL SUMMARY

n/a

COMPREHENSIVE PLAN GOAL

n/a

LEGAL REVIEW

Sent to Legal:

Approved by Legal:

RECOMMENDATIONS/COMMENTS:

CITY OF SOUTH PADRE ISLAND ECONOMIC DEVELOPMENT CORPORATION AGENDA REQUEST FORM

MEETING DATE: May 17, 2022

NAME & TITLE: Darla Lapeyre, EDC Director

DEPARTMENT: Economic Development Council

ITEM

Discussion regarding the timeline and process for the 2022-23 annual budget

ITEM BACKGROUND

The timeline and process for creating the annual budget for 2022-23 will be discussed. We need to hold a budget workshop at 10 am on either June 1st or June 2nd. All Board members please try to attend this important workshop.

BUDGET/FINANCIAL SUMMARY

n/a

COMPREHENSIVE PLAN GOAL

n/a

LEGAL REVIEW

Sent to Legal:

Approved by Legal:

RECOMMENDATIONS/COMMENTS:

CITY OF SOUTH PADRE ISLAND ECONOMIC DEVELOPMENT CORPORATION AGENDA REQUEST FORM

MEETING DATE: May 17, 2022

NAME & TITLE: Darla Lapeyre, EDC Director

DEPARTMENT: Economic Development Council

ITEM

Executive Director's Activity report including economic indicators, status of projects, and upcoming events

ITEM BACKGROUND

Ms. Lapeyre will give her report for April 2022

BUDGET/FINANCIAL SUMMARY

n/a

COMPREHENSIVE PLAN GOAL

n/a

LEGAL REVIEW

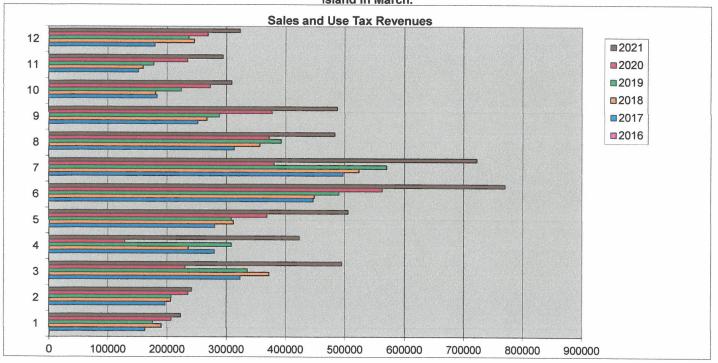
Sent to Legal:

Approved by Legal:

RECOMMENDATIONS/COMMENTS:

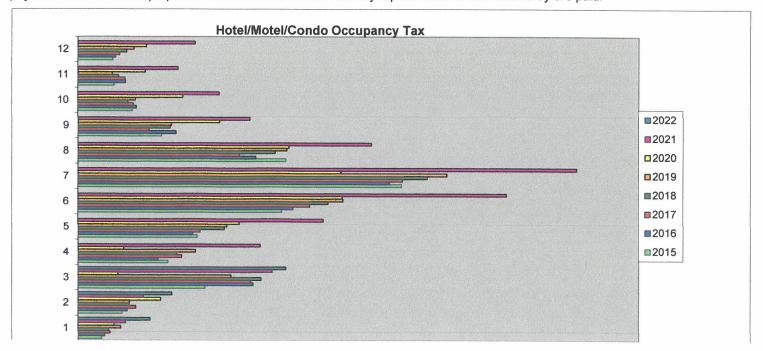
South Padre Island Sales and Use Tax Revenues												
		2017		2018		2019		2020		2021	2022	
												%
January	\$	162,359	\$	190,422	\$	175,596	\$	207,167	\$	223,339	\$ 258,734	15.85
February		196,705		206,130		207,214		235,373		241,316	275,043	13.98
March		323,169		372,025		335,634		230,459		494,628	482,644	(2.42)
April		279,898		235,839		308,112		127,981		422,700		
May		280,107		311,590		308,505		368,630		505,501		
June		446,128		448,195		490,070		562,527		769,966		
July		496,833		523,677		569,913		380,495		722,161		
August		313,046		356,980		392,292		372,290		482,858		
September		251,213		267,254		288,079		376,880		487,213		
October		182,611		180,060		224,079		273,111		308,907		
November		151,463		159,287		177,006		234,603		293,743		
December		178,991		245,571		236,658		268,826		322,798		
Total	\$	3,262,523	\$	3,497,030	\$	3,713,158	\$	3,638,342	\$	5,275,130		

NOTE: Percentages of change March vs. April each year are principally the result of the month in which Easter falls. Amounts reported in January are based on January sales, for example, even though reported by the State and received by South Padre Island in March.



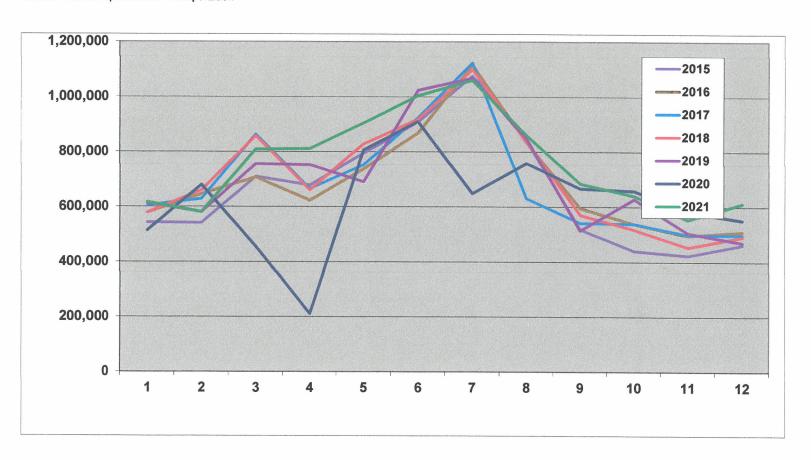
	South Padre Island Hotel/Motel/Condo Occupancy Tax										
	2015	2016	2017	2018	2019	2020	2021	2022			
Carrie Constant							Anni de la		%		
									change		
January	\$ 130,054	\$ 144,395	\$ 171,097	\$ 164,700	\$ 228,657	\$ 193,535	\$ 253,495	\$ 384,867	51.82		
February	234,729	262,332	307,996	272,536	274,976	443,097	347,493	502,309	44.55		
March	680,389	936,915	925,001	978,343	819,446	212,961	1,039,175	1,111,723	6.98		
April	482,346	428,171	554,854	527,203	630,240	244,163	974,684				
May	637,343	614,276	653,664	782,548	796,574	863,922	1,307,987				
June	1,090,245	1,149,624	1,236,747	1,333,234	1,414,224	1,410,875	2,287,286				
July	1,728,733	1,662,906	1,734,025	1,866,364	1,970,602	1,404,029	2,660,927				
August	1,111,051	951,521	865,453	1,054,553	1,117,813	1,129,404	1,566,423				
September	447,169	524,272	379,134	492,714	499,726	758,500	920,289				
October	288,878	311,226	295,670	265,913	306,918	562,291	756,214				
November	193,079	254,499	251,333	216,520	182,865	359,178	535,764				
December	185,416	199,886	221,956	259,784	299,065	364,421	628,607				
Total	\$7,209,432	\$7,440,023	\$7,596,930	\$8,214,412	\$8,541,106	\$7,946,376	\$13,278,344				

Occupancy tax is 17% as of January 2017. 10.5% is collected by the City of South Padre Island monthly, .5% by the County, and 6% by the state of Texas quarterly. Any hotel or condo visit longer than 30 days is tax exempt. Percentages of change March vs. April are partially the result of the month in which Easter falls. The monthly occupancy tax reports from the finance office include any late payments received from properties behind in their taxes. The City reports them in the month they are paid.



	Queen Isabella Causeway Crossings									
	2015	2016	2017	2018	2019	2020	2021	2022		
January	543,812	579,339	605,351	578,988	614,367	514,063	617,539	597,893		
February	541,692	646,389	628,983	660,051	580,719	680,317	581,812	588,545		
March	710,372	707,409	863,694	858,576	755,903	456,152	808,815	787,510		
April	678,785	623,538	666,219	661,275	752,579	210,787	811,765			
May	795,443	737,676	753,130	828,753	691,235	806,936	905,155			
June	909,703	869,259	924,920	918,969	1,024,158	910,442	1,004,703			
July	1,076,391	1,115,932	1,123,915	1,099,082	1,068,463	648,481	1,060,425			
August	841,972	835,114	630,959	838,562	848,692	759,039	860,899			
September	518,886	595,754	542,362	570,947	514,226	667,364	685,207			
October	440,819	538,479	538,845	517,865	628,782	658,753	640,527			
November	423,711	496,333	499,602	454,232	506,068	582,093	553,821			
December	462,722	510,103	498,665	492,317	470,640	552,263	612,949			
Total	7,944,308	8,255,325	8,276,645	8,479,617	8,455,832	7,446,690	9,143,617			

Source: Texas Department of Transportation



	South Padre Island Building Permit Valuations												
	2017		2018	2019	2020		2021		2022	(Commercial		Residential
January	\$ 1,800,672	\$	2,646,580	\$1,499,429	\$2,286,952	\$	972,584	\$	7,597,967	\$	6,584,777	\$	1,013,190
February	5,039,127		863,730	999,507	171,380		3,081,587		1,342,970		631,529		711,441
March	292,310		1,466,569	965,340	1,338,156		1,164,683		2,185,455		330,150		1,855,305
April	683,307		688,098	1,609,909	1,775,173		1,982,107		8,208,998		4,973,338		3,235,660
May	1,478,355		1,156,579	1,129,901	610,223		1,207,576						
June	1,318,655		2,974,574	3,209,806	976,008		2,138,841						
July	40,748,569		750,081	881,066	312,048		1,641,160						
August	1,431,102		624,914	373,493	637,682		1,850,785						
September	392,210		1,593,682	1,997,460	1,082,946		2,849,396						
October	480,367		363,576	5,620,569	1,416,147		13,497,580						
November	638,848		1,360,146	643,019	848,113		3,538,913						
December	1,201,460		1,061,966	2,596,653	3,417,308		2,538,581						
Total	\$ 55,504,982	\$ '	15,550,495	\$ 21,526,152	\$ 14,872,136	\$	36,463,793						

PROJECT VALUATION AND FEE REPORT

05/02/2022 4:53 PM PROJECT VAL PROJECTS: 0 -ZZZZZZZZZZ APPLIED DATES: 0/00/0000 THRU 99/99/999 ISSUED DATES: 4/01/2022 THRU 4/30/2022 USE SEGMENT DATES EXPIRE DATES: 0/00/0000 THRU 99/99/9999 PAGE: 1

STATUS: ALL

PROJECT	ISSUE DATE NAME	LOCATION	CONTRACTOR	DESCRIPTION	PROJ TYPE
SEGMENT	SEGMENT DT DESCRIPTION	BUILDING CODE	SEG. CONT.	VALUATION	FEE
20220510 BLDR-NEW	4/01/2022 RHODES, EUGENE & MARGEL 4/01/2022 NEW RESIDENTIAL BUILDING			NEW RESIDENTIAL BUILDING 1,233,587.00	BLDR-NEW 3,027.00
20220512 BLDR-REP	4/01/2022 RYAN, WILLIAM 4/01/2022 RESIDENTIAL REPAIR	5611 LAGUNA CIRCLE S BLDR-REP - RESIDENTIAL REPA			BLDR-REP 350.00
20220513 ROOF-RES	4/01/2022 MEDRANO, ADOLFO & CORINA 4/01/2022 RESIDENTIAL ROOF			RESIDENTIAL ROOF 11,500.00	ROOF-RES 80.50
20220515	4/04/2022 PULIDO, DIANA & HECTOR	227 W MORNINGSIDE C104	JOHN RAMOS	RESIDENTIAL REPAIR	BLDR-REP
BLDR-REP	4/04/2022 RESIDENTIAL REPAIR	BLDR-REP - RESIDENTIAL REPA	JOHN RAMOS	9,000.00	63.00
20220516	4/04/2022 PULIDO, DIANA & HECTOR	227 W MORNINGSIDE D204	JOHN RAMOS	RESIDENTIAL REPAIR	BLDR-REP
BLDR-REP	4/04/2022 RESIDENTIAL REPAIR	BLDR-REP - RESIDENTIAL REPA	JOHN RAMOS	9,000.00	63.00
20220519	4/04/2022 MANZANO JR, SERGIO	103 E GEORGIA RUTH 2B	JOHN RAMOS	RESIDENTIAL REPAIR 5,000.00	BLDR-REP
BLDR-REP	4/04/2022 RESIDENTIAL REPAIR	BLDR-REP - RESIDENTIAL REPA	JOHN RAMOS		35.00
20220522	4/05/2022 BRASS, LORI	102 E VERNA JEAN 201	HDZ FRAN	RESIDENTIAL ROOF	ROOF-RES
ROOF-RES	4/05/2022 RESIDENTIAL ROOF	ROOF-RES - RESIDENTIAL ROOF	HDZ FRAN	7,500.00	52.50
20220526 BLDR-REM	4/05/2022 JACOBSON, STEVEN & ROBBIN 4/05/2022 RESIDENTIAL REMODEL		MOULEDOUS MOULEDOUS		BLDR-REM 143.36
20220538	4/07/2022 THE LANDINGS LLC	105 E ARIES	OWEN	RESIDENTIAL ROOF	ROOF-RES
ROOF-RES	4/07/2022 RESIDENTIAL ROOF	ROOF-RES - RESIDENTIAL ROOF		9,550.00	66.85
20220539 BLDR-REP	4/07/2022 DEMEDEIROS, SHARLA & JOE 4/07/2022 RESIDENTIAL REPAIR			RESIDENTIAL REPAIR 25,000.00	BLDR-REP 175.00
20220540 BLDR-REP	4/07/2022 TOURANGEAU, WAYNE 4/07/2022 RESIDENTIAL REPAIR			RESIDENTIAL REPAIR 10,000.00	BLDR-REP 70.00
20220541 BLDR-NEW	4/07/2022 SHORES DEVELOPMENT INC 4/07/2022 NEW RESIDENTIAL BUILDING		WILLIS WILLIS	NEW RESIDENTIAL BUILDING 100.00	BLDR-NEW 1,200.00
20220544 BLDR-ADD	4/08/2022 COSTER, ANNA 4/08/2022 RESIDENTIAL ADDITION	106 E CORRAL BLDR-ADD - RESIDENTIAL ADDI		RESIDENTIAL ADDITION 29,690.00	BLDR-ADD 207.83
20220551	4/11/2022 LANDFALL TOWERS HOA	6403 PADRE BLVD		COMMERCIAL REMODEL	BLDC-REM
BLDC-REM	4/11/2022 COMMERCIAL REMODEL	BLDC-REM - COMMERCIAL REMOD		15,000.00	105.00
20220556	4/11/2022 DISMORE, BENJAMIN	164 KINGS COURT	MORRIS	RESIDENTIAL ADDITION 40,000.00	BLDR-ADD
BLDR-ADD	4/11/2022 RESIDENTIAL ADDITION	BLDR-ADD - RESIDENTIAL ADDI	MORRIS		280.00
20220559	4/12/2022 CAYROCK CORP	906 PADRE BLVD 203		RESIDENTIAL REPAIR	BLDR-REP
BLDR-REP	4/12/2022 RESIDENTIAL REPAIR	BLDR-REP - RESIDENTIAL REPA		15,567.80	108.97

PROJECT VALUATION AND FEE REPORT

05/02/2022 4:53 PM PROJECT VAL
PROJECTS: 0 -ZZZZZZZZZZ

APPLIED DATES: 0/00/0000 THRU 99/99/9999
ISSUED DATES: 4/01/2022 THRU 4/30/2022 USE SEGMENT DATES
EXPIRE DATES: 0/00/0000 THRU 99/99/9999 PAGE: 2

STATUS: ALL

PROJECT	ISSUE DATE NAME SEGMENT DT DESCRIPTION	LOCATION	CONTRACTOR	DESCRIPTION	PROJ TYPE
SEGMENT		BUILDING CODE	SEG. CONT.	VALUATION	FEE
20220564	4/12/2022 KENNAMER, ALLISON	212 W LANTANA	ARIZPE	RESIDENTIAL ROOF	ROOF-RES
ROOF-RES	4/12/2022 RESIDENTIAL ROOF	ROOF-RES - RESIDENTIAL ROOF	ARIZPE	8,500.00	59.50
20220577 BLDC-ADD	4/14/2022 CARRELL, WILLIAM & MICHE 4/14/2022 COMMERCIAL ADDITION	2213 PADRE BLVD BLDC-ADD - COMMERCIAL ADDIT	SKULLY'S	COMMERCIAL ADDITION 15,000.00	BLDC-ADD 105.00
20220587	4/18/2022 DOLPHIN COVE CONDOMINIUMS	H 201 W CONSTELLATION HOA	CHAVEZ	COMMERCIAL REPAIR	BLDC-REP
BLDC-REP	4/18/2022 COMMERCIAL REPAIR	BLDC-REP - COMMERCIAL REPAI	CHAVEZ	9,000.00	63.00
20220589	4/19/2022 BREAKERS PLAZA CONDOMINIUM	S 708 PADRE BLVD HOA	FUERTE	COMMERCIAL REPAIR	BLDC-REP
BLDC-REP	4/19/2022 COMMERCIAL REPAIR	BLDC-REP - COMMERCIAL REPAI	FUERTE	295,000.00	2,065.00
20220596	4/20/2022 VAR ISLA LLC	410 PADRE BLVD 106	ORIGO	COMMERCIAL REMODEL	BLDC-REM
BLDC-REM	4/20/2022 COMMERCIAL REMODEL	BLDC-REM - COMMERCIAL REMOD	ORIGO	40,000.00	280.00
20220598	4/20/2022 MAHOGOFF LLP	103 E SATURN	ZUNIGA	COMMERCIAL REMODEL	BLDC-REM
BLDC-REM	4/20/2022 COMMERCIAL REMODEL	BLDC-REM - COMMERCIAL REMOD	ZUNIGA	1,500.00	25.00
20220607	4/22/2022 BUNTIN, BRANDY	204 W PALM	BUNTIN	COMMERCIAL REPAIR	BLDC-REP
BLDC-REP	4/22/2022 COMMERCIAL REPAIR	BLDC-REP - COMMERCIAL REPAI	BUNTIN	10,000.00	70.00
20220608	4/22/2022 DIAMOND ROSE ENTERPRISE LL	C 137 WHITE SANDS	CAMACHO	RESIDENTIAL REPAIR 6,000.00	BLDR-REP
BLDR-REP	4/22/2022 RESIDENTIAL REPAIR	BLDR-REP - RESIDENTIAL REPA	CAMACHO		42.00
20220609	4/22/2022 DIAMOND ROSE ENTERPRISE LL	C 137 WHITE SANDS	САМАСНО	RESIDENTIAL REPAIR 6,459.72	BLDR-REP
BLDR-REP	4/22/2022 RESIDENTIAL REPAIR	BLDR-REP - RESIDENTIAL REPA	САМАСНО		45.22
20220610	4/22/2022 200 WEST CORRAL LLC	209A W RETAMA	WEISFELD	NEW RESIDENTIAL BUILDING 200,000.00	BLDR-NEW
BLDR-NEW	4/22/2022 NEW RESIDENTIAL BUILDING	101 - SINGLE FAMILY	WEISFELD		1,701.00
20220611	4/22/2022 200 WEST CORRAL LLC	209B W RETAMA	WEISFELD	NEW RESIDENTIAL BUILDING 200,000.00	BLDR-NEW
BLDR-NEW	4/22/2022 NEW RESIDENTIAL BUILDING	101 - SINGLE FAMILY	WEISFELD		1,701.00
20220616	4/25/2022 ORTIZ, RICK	6403 PADRE BLVD 71		RESIDENTIAL REMODEL	BLDR-REM
BLDR-REM	4/25/2022 RESIDENTIAL REMODEL	BLDR-REM - RESIDENTIAL REMO		8,000.00	56.00
20220620	4/26/2022 200 WEST CORRAL LLC	1903 LAGUNA BLVD	WEISFELD	RESIDENTIAL ADDITION 10,000.00	BLDR-ADD
BLDR-ADD	4/26/2022 RESIDENTIAL ADDITION	BLDR-ADD - RESIDENTIAL ADDI	WEISFELD		70.00
20220622	4/27/2022 CASTRO, GRACIELA	404 PADRE BLVD 3203	DIAMOND	RESIDENTIAL REMODEL 10,725.00	BLDR-REM
BLDR-REM	4/27/2022 RESIDENTIAL REMODEL	BLDR-REM - RESIDENTIAL REMO	DIAMOND		75.08
20220624	4/27/2022 RAGSDALE, TASSY LEE	110B E ARIES	MATT	RESIDENTIAL REPAIR	BLDR-REP
BLDR-REP	4/27/2022 RESIDENTIAL REPAIR	BLDR-REP - RESIDENTIAL REPA	MATT	10,000.00	70.00
20220625	4/28/2022 SOUTHERN WAVE LLC	103 E PIKE	ROCKING	COMMERCIAL ADDITION 54,000.00	BLDC-ADD
BLDC-ADD	4/28/2022 COMMERCIAL ADDITION	BLDC-ADD - COMMERCIAL ADDIT	ROCKING		378.00

PROJECT VALUATION AND FEE REPORT

PAGE: 3

05/02/2022 4:53 PM PROJECT VAL PROJECTS: 0 -ZZZZZZZZZZ APPLIED DATES: 0/00/0000 THRU 99/99/9999 ISSUED DATES: 4/01/2022 THRU 4/30/2022 USE SEGMENT DATES EXPIRE DATES: 0/00/0000 THRU 99/99/9999

STATUS: ALL

PROJECT SEGMENT	ISSUE DATE SEGMENT DT	NAME DESCRIPTION	LOCATION BUILDING CODE	CONTRACTOR SEG. CONT.	DESCRIPTION VALUATION	PROJ TYPE FEE
20220628 BLDC-NEW	4/28/2022 4/28/2022	CAMERON COUNTY NEW COMMERCIAL BUILDING	33248 STATE PARK RD 100 BLDC-NEW - NEW COMMERCIAL B	NOBLE NOBLE	NEW COMMERCIAL BUILDING 4,489,938.00	BLDC-NEW 0.00
20220629 BLDC-ADD	4/29/2022 4/29/2022	EDGEWATER CONDOMINIUMS HOA COMMERCIAL ADDITION	2216 GULF BLVD HOA BLDC-ADD - COMMERCIAL ADDIT	H2O H2O	COMMERCIAL ADDITION 43,900.00	BLDC-ADD 307.30
20220634 BLDR-NEW	4/29/2022 4/29/2022	NEUHAUS, LANCE & MELISSA NEW RESIDENTIAL BUILDING	226 SHORE DR 101 - SINGLE FAMILY	KELLER KELLER	NEW RESIDENTIAL BUILDING 1,300,000.00	BLDR-NEW 4,449.75
*** TOTALS	*** NUMBI	ER OF PROJECTS: 35		VALUATION:	8,208,997.52 FEES:	17,590.86