



### SOUTH PADRE ISLAND FIRE DEPARTMENT

То:	Ms. Joni Clarke, City Manager
From:	Burney Baskett, Fire Chief
Date:	November 1, 2010
Subject:	Monthly Report

#### SOUTH PADRE ISLAND FIRE DEPARTMENT EMERGENCY RESPONSES OCTOBER 2010

	<u>2010</u>	<u>2009</u>	<u>2008</u>
YEAR TO DATE	1513	1547	1317
TOTAL FOR MONTH	74	84	94
YEAR TO DATE DOLLAR LOSS	\$89,150.00	\$115,350.00	\$4,571,950.00

Should you have any questions, please feel free to contact me.

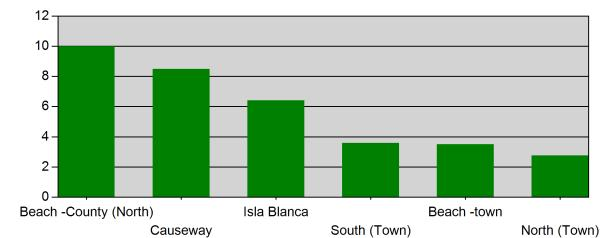
# South Padre Island Fire Department

South Padre Island, TX

This report was generated on 11/1/2010 12:10:51 PM



Average Response Time per Zone for Date Range StartDate: 10/01/2010 | EndDate: 10/31/2010



Zone	AVERAGE RESPONSE TIME in minutes (Dispatch to Arrived)
Beach -County (North)	10.00
Causeway	8.50
Isla Blanca	6.42
South (Town)	3.58
Beach -town	3.50
North (Town)	2.77

Only REVIEWED incidents included



### South Padre Island Fire Department

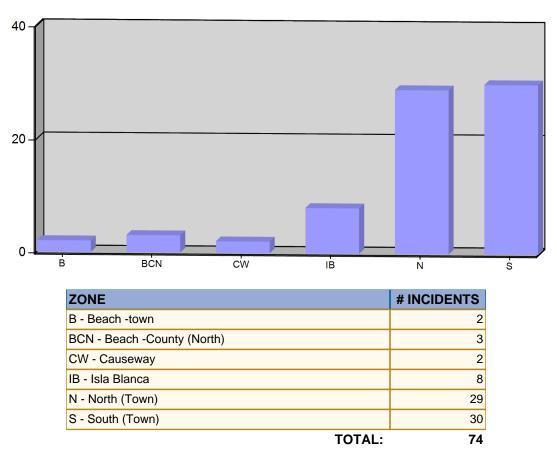
South Padre Island, TX



This report was generated on 11/1/2010 12:11:53 PM

#### Incident Count per Zone for Date Range

StartDate: 10/01/2010 | EndDate: 10/31/2010



Zone information is defined on the Basic Info 3 screen of an incident. Only REVIEWED incidents included.



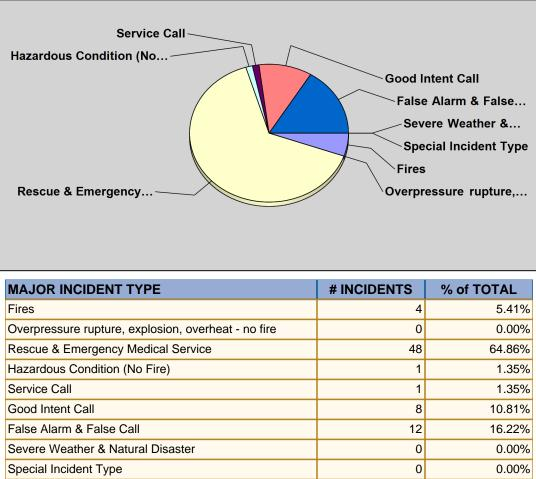
## South Padre Island Fire Department

South Padre Island, TX

This report was generated on 11/1/2010 12:11:22 PM

#### Breakdown by Major Incident Types for Date Range

StartDate: 10/01/2010 | EndDate: 10/31/2010



Fires	4	5.41%
Overpressure rupture, explosion, overheat - no fire	0	0.00%
Rescue & Emergency Medical Service	48	64.86%
Hazardous Condition (No Fire)	1	1.35%
Service Call	1	1.35%
Good Intent Call	8	10.81%
False Alarm & False Call	12	16.22%
Severe Weather & Natural Disaster	0	0.00%
Special Incident Type	0	0.00%
TOTAL	74	



Only REVIEWED incidents included