



SOUTH PADRE ISLAND FIRE DEPARTMENT

To: Ms. Joni Clarke, City Manager **From:** Burney Baskett, Fire Chief

Date: June 2, 2010 Subject: Monthly Report

SOUTH PADRE ISLAND FIRE DEPARTMENT EMERGENCY RESPONSES MAY 2010

	<u>2010</u>	<u>2009</u>	<u>2008</u>
YEAR TO DATE	729	574	635
TOTAL FOR MONTH	159	131	136
YEAR TO DATE DOLLAR LOSS	\$78,950.00	\$96,200.00	\$4,211,616.00

Should you have any questions, please feel free to contact me.

BB/yhc

South Padre Island Fire Department

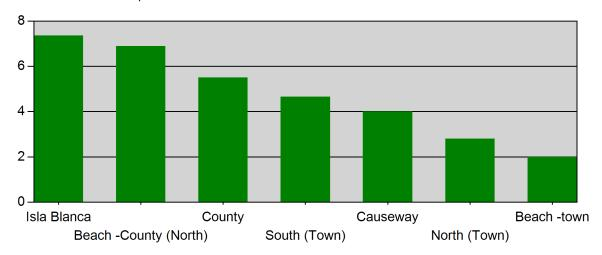
South Padre Island, TX

This report was generated on 6/2/2010 9:07:56 AM



Average Response Time per Zone for Date Range

StartDate: 05/01/2010 | EndDate: 05/31/2010



Zone	AVERAGE RESPONSE TIME in minutes (Dispatch to Arrived)
Isla Blanca	7.36
Beach -County (North)	6.89
County	5.50
South (Town)	4.66
Causeway	4.00
North (Town)	2.80
Beach -town	2.00

South Padre Island Fire Department

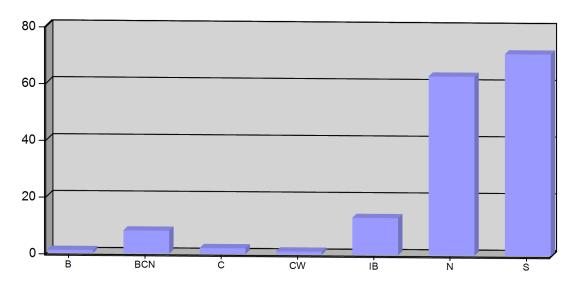
South Padre Island, TX

This report was generated on 6/2/2010 9:11:31 AM



Incident Count per Zone for Date Range

StartDate: 05/01/2010 | EndDate: 05/31/2010



ZONE	# INCIDENTS
B - Beach -town	1
BCN - Beach -County (North)	8
C - County	2
CW - Causeway	1
IB - Isla Blanca	13
N - North (Town)	63
S - South (Town)	71

TOTAL: 159

South Padre Island Fire Department

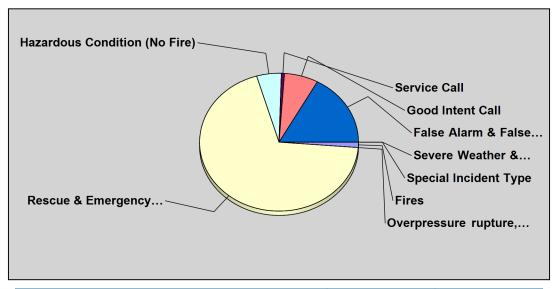
South Padre Island, TX

This report was generated on 6/2/2010 9:09:33 AM



Breakdown by Major Incident Types for Date Range

StartDate: 05/01/2010 | EndDate: 05/31/2010



MAJOR INCIDENT TYPE	# INCIDENTS	% of TOTAL
Rescue & Emergency Medical Service	110	69.18%
False Alarm & False Call	27	16.98%
Good Intent Call	11	6.92%
Hazardous Condition (No Fire)	8	5.03%
Fires	2	1.26%
Service Call	1	0.63%
Overpressure rupture, explosion, overheat - no fire	0	0.00%
Severe Weather & Natural Disaster	0	0.00%
Special Incident Type	0	0.00%

TOTAL 159

Only REVIEWED incidents included

