



SOUTH PADRE ISLAND FIRE DEPARTMENT

То:	Ms. Joni Clarke, City Manager
From:	Burney Baskett, Fire Chief
Date:	February 2, 2011
Subject:	Monthly Report

SOUTH PADRE ISLAND FIRE DEPARTMENT EMERGENCY RESPONSES JANUARY 2011

	<u>2011</u>	<u>2010</u>	<u>2009</u>
YEAR TO DATE	92	76	70
TOTAL FOR MONTH	92	76	70
YEAR TO DATE DOLLAR LOSS	\$0.00	\$500.00	\$1,500.00

Should you have any questions, please feel free to contact me.

BB/yhc

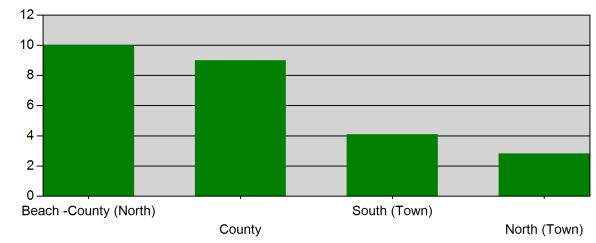
South Padre Island Fire Department

South Padre Island, TX

This report was generated on 2/2/2011 2:15:15 PM



Average Response Time per Zone for Date Range StartDate: 01/01/2011 | EndDate: 01/31/2011



	AVERAGE RESPONSE TIME in minutes (Dispatch to Arrived)	
Beach -County (North)	10.00	
County	9.00	
South (Town)	4.10	
North (Town)	2.83	



Only REVIEWED incidents included

South Padre Island Fire Department

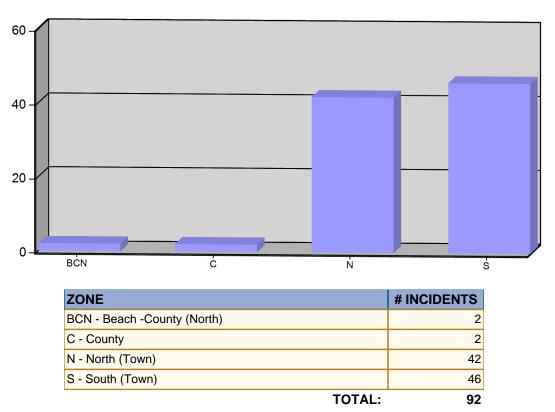
South Padre Island, TX



This report was generated on 2/2/2011 2:17:19 PM

Incident Count per Zone for Date Range

StartDate: 01/01/2011 | EndDate: 01/31/2011



Zone information is defined on the Basic Info 3 screen of an incident. Only REVIEWED incidents included.



South Padre Island Fire Department

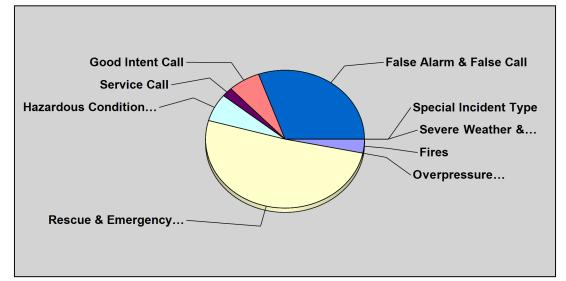
South Padre Island, TX

SOUTH PADRE

This report was generated on 2/2/2011 2:16:11 PM

Breakdown by Major Incident Types for Date Range

StartDate: 01/01/2011 | EndDate: 01/31/2011



MAJOR INCIDENT TYPE	# INCIDENTS	% of TOTAL
Fires	3	3.26%
Overpressure rupture, explosion, overheat - no fire	0	0.00%
Rescue & Emergency Medical Service	47	51.09%
Hazardous Condition (No Fire)	6	6.52%
Service Call	2	2.17%
Good Intent Call	6	6.52%
False Alarm & False Call	28	30.43%
Severe Weather & Natural Disaster	0	0.00%
Special Incident Type	0	0.00%
TOTAL	92	



Only REVIEWED incidents included