



## SOUTH PADRE ISLAND FIRE DEPARTMENT

To:	Ms. Joni Clarke, City Manager
From:	Burney Baskett, Fire Chief
Date:	March 2, 2011
Subject:	Monthly Report

### SOUTH PADRE ISLAND FIRE DEPARTMENT EMERGENCY RESPONSES FEBRUARY 2011

	<u>2011</u>	<u>2010</u>	<u>2009</u>
YEAR TO DATE	233	161	147
TOTAL FOR MONTH	141	85	77
YEAR TO DATE DOLLAR LOSS	\$364,000.00	\$75,500.00	\$1,950.00

Should you have any questions, please feel free to contact me.

BB/yhc

## South Padre Island Fire Department

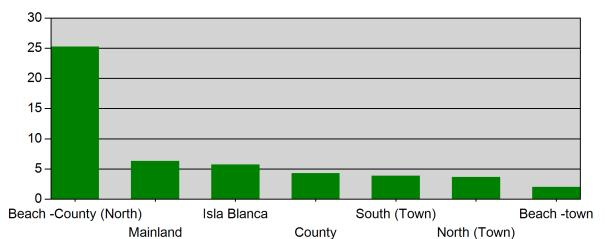
South Padre Island, TX

This report was generated on 3/2/2011 4:41:51 PM



#### Average Response Time per Zone for Date Range

StartDate: 02/01/2011 | EndDate: 02/28/2011



Zone **AVERAGE RESPONSE TIME in minutes** (Dispatch to Arrived) Beach -County (North) 25.25 Mainland 6.33 Isla Blanca 5.75 County 4.33 South (Town) 3.90 North (Town) 3.68 2.00 Beach -town

> emergencyreporting.com Doc Id: 62 Page # 1

Only REVIEWED incidents included

## South Padre Island Fire Department

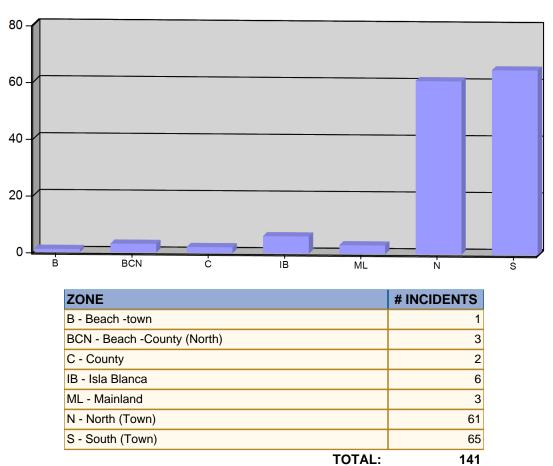
South Padre Island, TX

This report was generated on 3/2/2011 4:43:34 PM

# ISLAND

#### Incident Count per Zone for Date Range

StartDate: 02/01/2011 | EndDate: 02/28/2011



Zone information is defined on the Basic Info 3 screen of an incident. Only REVIEWED incidents included.



## South Padre Island Fire Department

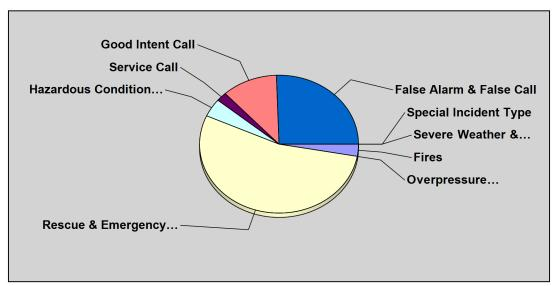
South Padre Island, TX

RUAND IN AND

This report was generated on 3/2/2011 4:43:02 PM

#### Breakdown by Major Incident Types for Date Range

StartDate: 02/01/2011 | EndDate: 02/28/2011



MAJOR INCIDENT TYPE	# INCIDENTS	% of TOTAL
Fires	4	2.84%
Overpressure rupture, explosion, overheat - no fire	0	0.00%
Rescue & Emergency Medical Service	76	53.90%
Hazardous Condition (No Fire)	6	4.26%
Service Call	3	2.13%
Good Intent Call	16	11.35%
False Alarm & False Call	36	25.53%
Severe Weather & Natural Disaster	0	0.00%
Special Incident Type	0	0.00%
TOTAL	141	



Only REVIEWED incidents included