



SOUTH PADRE ISLAND FIRE DEPARTMENT

To: Ms. Joni Clarke, City Manager **From:** Burney Baskett, Fire Chief

Date: January 3, 2011 Subject: Monthly Report

SOUTH PADRE ISLAND FIRE DEPARTMENT EMERGENCY RESPONSES DECEMBER 2010

	<u>2010</u>	2009	<u>2008</u>
YEAR TO DATE	1,656	1,667	1452
TOTAL FOR MONTH	70	73	74
YEAR TO DATE DOLLAR LOSS	\$84,150.00	\$117,850.00	\$4,665,950.00

Should you have any questions, please feel free to contact me.

BB/yhc

South Padre Island Fire Department

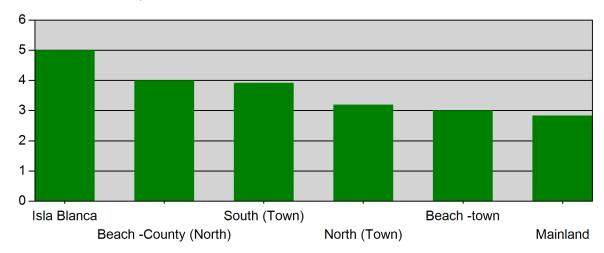
South Padre Island, TX

This report was generated on 1/3/2011 8:54:02 AM



Average Response Time per Zone for Date Range

StartDate: 12/01/2010 | EndDate: 12/31/2010



Zone	AVERAGE RESPONSE TIME in minutes (Dispatch to Arrived)
Isla Blanca	5.00
Beach -County (North)	4.00
South (Town)	3.92
North (Town)	3.19
Beach -town	3.00
Mainland	2.83

South Padre Island Fire Department

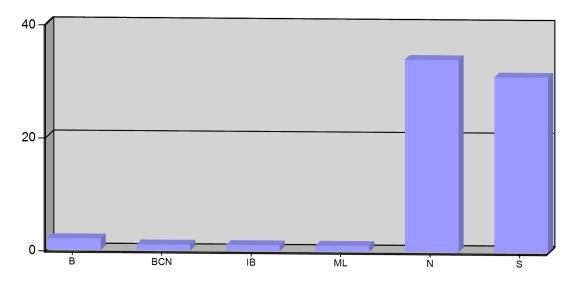
South Padre Island, TX

This report was generated on 1/3/2011 8:55:35 AM



Incident Count per Zone for Date Range

StartDate: 12/01/2010 | EndDate: 12/31/2010



ZONE	# INCIDENTS
B - Beach -town	2
BCN - Beach -County (North)	1
IB - Isla Blanca	1
ML - Mainland	1
N - North (Town)	34
S - South (Town)	31

TOTAL: 70

Zone information is defined on the Basic Info 3 screen of an incident. Only REVIEWED incidents included.



South Padre Island Fire Department

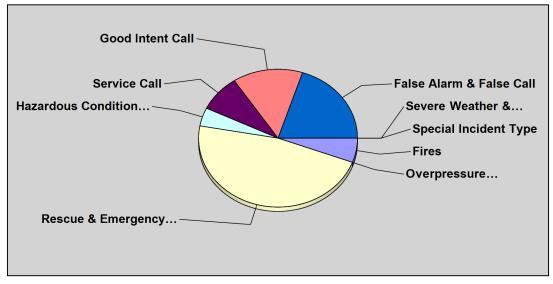
South Padre Island, TX

This report was generated on 1/3/2011 8:55:00 AM



Breakdown by Major Incident Types for Date Range

StartDate: 12/01/2010 | EndDate: 12/31/2010



MAJOR INCIDENT TYPE	# INCIDENTS	% of TOTAL
Fires	4	5.71%
Overpressure rupture, explosion, overheat - no fire	0	0.00%
Rescue & Emergency Medical Service	33	47.14%
Hazardous Condition (No Fire)	3	4.29%
Service Call	6	8.57%
Good Intent Call	10	14.29%
False Alarm & False Call	14	20.00%
Severe Weather & Natural Disaster	0	0.00%
Special Incident Type	0	0.00%

TOTAL 70

Only REVIEWED incidents included

